
Vocabulary Pictured Sat Gre Words: The Ultimate Guide to Visual Learning



Vocabulary Pictured+: SAT & GRE Words by Sudhir Shirwadkar

★★★★★ 4.4 out of 5
Language : English
File size : 3401 KB
Text-to-Speech : Enabled
Screen Reader : Supported
Enhanced typesetting : Enabled
Print length : 180 pages
Lending : Enabled



:

In the realm of standardized tests like the SAT and GRE, vocabulary plays a pivotal role in determining success. Navigating the labyrinthine passages and answering intricate questions hinges on your ability to decode unfamiliar words. While traditional methods of memorization can be tedious and daunting, we present a revolutionary approach: Vocabulary Pictured SAT GRE Words.

This article will delve into the captivating world of pictured vocabulary, unveiling its transformative power to enhance your word power and unlock the secrets of challenging words. Through engaging images, vivid illustrations, and memorable associations, you will embark on a visual learning journey that will revolutionize your vocabulary acquisition.

The Benefits of Vocabulary Pictured Sat Gre Words:

1. Enhanced Memory Retention:

Our brains are naturally wired to process and retain visual information more effectively than text alone. Pictured vocabulary leverages this innate ability, associating new words with vivid images and creating lasting neural connections in your brain. By pairing the abstract concepts of words with concrete visual representations, you enhance your memory retention and improve your ability to recall words accurately.

2. Contextual Understanding:

Pictures provide invaluable context for unfamiliar words, bringing them to life and illuminating their nuanced meanings. Whether it's an image depicting the grandeur of a majestic mountain or a photo capturing the intricate details of a scientific experiment, visual aids enrich your understanding of words by anchoring them in real-world scenarios. This contextualization enhances your ability to decipher and use words accurately in various contexts.

3. Increased Engagement:

Learning through images is inherently more engaging and enjoyable than poring over dry text. The colorful, captivating visuals of pictured vocabulary transform the task of vocabulary expansion into an immersive experience. This increased engagement boosts your motivation, making the learning process more rewarding and sustainable.

4. Accelerated Learning:

The human brain is adept at recognizing patterns and making connections. Pictured vocabulary capitalizes on this ability, presenting words in visually coherent groups and patterns. By categorizing and associating words

based on their similarities and differences, you can accelerate your learning and grasp complex concepts more efficiently.

How to Use Vocabulary Pictured Sat Gre Words:

1. Visualize the Words:

The key to success with pictured vocabulary lies in the power of visualization. When you encounter a new word, take a moment to visualize the accompanying image or illustration. Focus on the details, colors, and overall impression conveyed by the visual aid. This active engagement will imprint the word and its meaning more deeply into your memory.

2. Create Mental Associations:

Go beyond simply visualizing the words. Create meaningful mental associations between the image and the word. For instance, if the word "magnanimous" is accompanied by an image of a person performing a generous act, associate the grandeur of the gesture with the word's definition of "generous or noble-minded." These personal connections will enhance your understanding and retention.

3. Practice Regularly:

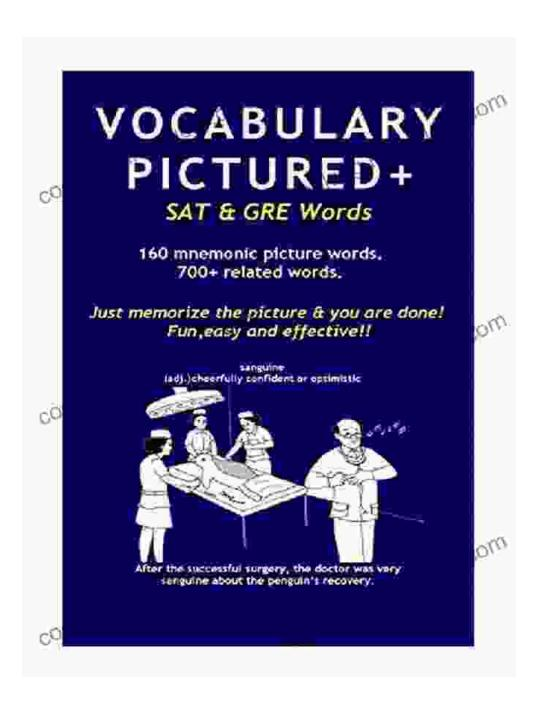
Consistency is key in vocabulary acquisition. Dedicate time each day to reviewing and practicing the pictured vocabulary. Use flashcards, apps, or online resources to test your recall and reinforce your understanding. Regular practice will solidify the connections between the words and their visual representations, leading to long-term mastery.

Additional Tips for Success:

- Start with a small set of words: Don't overwhelm yourself. Begin with a manageable number of words and gradually increase your vocabulary as you progress.
- Focus on high-frequency words: Prioritize learning words that frequently appear on the SAT and GRE exams.
- Use context to guess meaning: When encountering an unfamiliar word in a passage, don't panic. Use the surrounding context to infer its meaning and match it to the appropriate image.
- Seek professional help if needed: If you struggle with vocabulary building, don't hesitate to seek guidance from a tutor or take a vocabulary building course.

:

Vocabulary Pictured SAT GRE Words is a game-changer in vocabulary acquisition for standardized tests. By harnessing the power of visual learning, you can unlock the secrets of challenging words, enhance your memory retention, and achieve success on the SAT and GRE exams. Embrace the world of pictured vocabulary and watch your word power soar to new heights.





Vocabulary Pictured+: SAT & GRE Words by Sudhir Shirwadkar

★★★★ 4.4 out of 5

Language : English

File size : 3401 KB


Text-to-Speech : Enabled

Screen Reader : Supported

Enhanced typesetting : Enabled

Print length : 180 pages

Lending : Enabled



Golf Scrimmages: Realistic Practice Games Under Pressure

Golf scrimmages are a great way to practice your game in a realistic and competitive environment. They can help you improve your skills, learn how to...



Ahsoka Tano: The Force-Wielding Togruta Who Shaped the Star Wars Galaxy

Ahsoka Tano is one of the most popular and beloved characters in the Star Wars universe. First introduced in the animated film Star Wars: The Clone Wars, Ahsoka...