Look At All That Room Above The Net: A Comprehensive Guide to Volleyball Net Height Regulations



Look at All that Room Above the Net: Wit and Wisdom from a Lifetime in Tennis by Tracy Townsend

 $\uparrow \uparrow \uparrow \uparrow \uparrow \uparrow \uparrow 5$ out of 5 Language : English File size : 2970 KB Text-to-Speech : Enabled Screen Reader : Supported Enhanced typesetting: Enabled Word Wise : Enabled Print length : 225 pages : Enabled Lending



Volleyball is a fast-paced, competitive sport that requires both athleticism and skill. One of the most important aspects of the game is the net height, which can vary depending on the level of play and the gender of the players.

In this comprehensive guide, we will cover everything you need to know about volleyball net height regulations, including:


- The official measurements for volleyball net height
- Variations in net height for different levels of play
- Factors that influence net height


- How to measure net height
- Tips for adjusting net height

Official Volleyball Net Height Measurements

The official volleyball net height measurements are determined by the Fédération Internationale de Volleyball (FIVB), the governing body for international volleyball. According to the FIVB, the net height should be as follows:

Men's Volleyball: 2.43 meters (7 feet 11 5/8 inches)





These measurements are the same for all levels of play, from youth to professional.

Variations in Net Height

While the official net height measurements are set by the FIVB, there are some variations in net height that are allowed for different levels of play. For example, in youth volleyball, the net height may be lowered to make the game more accessible for younger players.

The following table shows the variations in net height that are allowed for different levels of play:

I Level of Play I Net Height I I---I I Youth (12 and under) I 2.13 meters (7 feet) I I Junior High (13-14) I 2.24 meters (7 feet 4 1/8 inches) I I High

School (15-18) I 2.24 meters (7 feet 4 1/8 inches) for girls, 2.43 meters (7 feet 11 5/8 inches) for boys I I College (NCAA) I 2.24 meters (7 feet 4 1/8 inches) for women, 2.43 meters (7 feet 11 5/8 inches) for men I I Professional (FIVB) I 2.24 meters (7 feet 4 1/8 inches) for women, 2.43 meters (7 feet 11 5/8 inches) for men I

Factors that Influence Net Height

There are a number of factors that can influence the net height, including:

- **The level of play:** As mentioned above, the net height may be lowered for younger players or for recreational play.
- **The type of court:** Indoor volleyball courts typically have a higher net height than outdoor courts.
- **The playing conditions:** The net height may be adjusted to accommodate different playing conditions, such as wind or rain.
- **The equipment:** The type of volleyball net and poles can also affect the net height.

How to Measure Net Height

It is important to measure the net height correctly to ensure that it is set to the correct specifications. To measure the net height, you will need a measuring tape and a level.

- 1. Place the measuring tape on the ground directly below the center of the net.
- 2. Extend the measuring tape up to the top of the net.

- 3. Hold the level against the measuring tape to ensure that it is perpendicular to the ground.
- 4. Read the measurement at the point where the measuring tape and the level intersect.

Tips for Adjusting Net Height

If you need to adjust the net height, there are a few things you can do:

- **Use adjustable net poles:** Adjustable net poles allow you to easily change the net height without having to re-tie the net.
- **Tie the net higher or lower:** If you do not have adjustable net poles, you can tie the net higher or lower on the poles.
- **Use a spacer:** A spacer is a device that can be placed under the net to raise it to the desired height.

By following these tips, you can ensure that the net height is set to the correct specifications for your level of play.

Volleyball net height regulations are essential for ensuring fair play and optimal performance on the court. By understanding the official measurements, variations, and factors that influence net height, you can be sure that your volleyball games are played on a level playing field.




Look at All that Room Above the Net: Wit and Wisdom from a Lifetime in Tennis by Tracy Townsend

★ ★ ★ ★ ★ 5 out of 5
Language : English
File size : 2970 KB
Text-to-Speech : Enabled
Screen Reader : Supported


Enhanced typesetting: Enabled
Word Wise : Enabled
Print length : 225 pages
Lending : Enabled





Golf Scrimmages: Realistic Practice Games Under Pressure

Golf scrimmages are a great way to practice your game in a realistic and competitive environment. They can help you improve your skills, learn how to...



Ahsoka Tano: The Force-Wielding Togruta Who Shaped the Star Wars Galaxy

Ahsoka Tano is one of the most popular and beloved characters in the Star Wars universe. First introduced in the animated film Star Wars: The Clone Wars, Ahsoka...